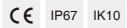


### 简述 Description



















• 超厚20mm夹层玻璃,静态可承载超过2000kg

• 特殊设计光源发光模式,无任何眩光,具有很好的视觉效果和光舒适性

• 插入式安装设计模式,无任何外露灯具安装部件,灯具可以按标准长度连续连接

• 灯具表面耐油、防水设计,使用安全可靠

• 灯具表面最高温度不超过50℃,安全可靠

• 所有外部螺钉均为304不锈钢材质 • 灯具符合EN60598-1技术标准要求

• Aluminum extruded lamp body and 304 stainless steel embedded base. • Super thick 20mm laminated glass, the static load of the luminaire can resistance 2000kg.

• Special good design for high performance optics, optics, and it has high performance optics

 $\bullet\,$  Snap in installation with no exposed hardware, and the luminaire can continuous run of standard lenghts.

• Supplied with oil and water resistant, it is safety and reliable for using.

 $\bullet$  The maximum surface temperature of all contact temperature <50°C for safety and reliable.

• All external screw are in 304 stainless steel.

• The luminaire technical characteristics conform to EN 60598-1 standards.

功率: 9W / 23W

光效: 50-65 Lm/W (Ra80) 色温: 2700K/3000K/4000K

输入电压: DC 24V 功能选项: Switch / DMX

Power: 9W / 23W 50-65 Lm/W (Ra80) Nominal efficacy: CCT: 2700K / 3000K / 4000K

Input volltage: DC 24V Switch / DMX Options:

- 应用场合: 广场、建筑物、雕塑、标志物、广告牌等景观照明场所
- Applications: For landscape lighting places such as square, buildings, sculptures, signs and billboards.



# KKLED

# 规格选项 Flexibility

此洗墙灯有二个主要尺寸规格,包括单色白光和彩色混光(RGB,RGBW),对于相同长度的灯具,可灵活选择不同光学配件,为每个照明设计方案提供优异的性能和最大的灵活性

This kind of linear is available in 3 main lengths with LED monochrome white and colour light, and each linear has some optical options for wall washing, it provide exceptional performance and maximum flexibility for every lighting design solution.

L=400mm / P=9W

L=1000mm / P=23W

### 安全性能 Satety performance

装在地面或地板的嵌入式灯具符合标准防滑和 抗压要求,触碰灯具表面温度控制在安全标准 之内

Ground and floor level recessed luminaires, have different degrees of resistance to torsion and shear, up to 2000 Kg in accordance with EN 60598-2-13.



Temperature < 40° C



Diffuser optics versions complete with non-slip




Resistance to static load (2000 Kg)

### 出光效果 Lighting effects

灯具采用反射出光和特殊玻璃光学设计,为视 觉舒适性提供最有效的照明解决方案,避免不 必要的眩光并减少光污染

The product apply with reflect optical and special glass design, providing the most effective lighting solution for visual comfort, avoiding unnecessary glare and reducing light pollution.



## 技术参数 Technology data



# M-212L Code Power LED Qty Control Options Voltage Optical Packing Size Weight LED chips - 2835 M-212LED23-126L100 23W 126 Switch / DMX DC 24V 120° 1040°230°135/2pcs 12.6

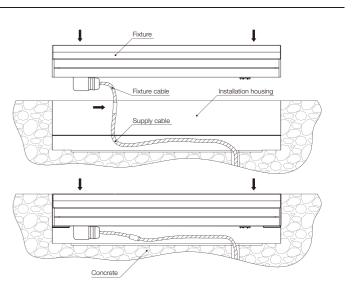


### M-212S

Code	Power	LED Qty	Control Options	Voltage	Optical	Packing Size	Weight
LED chips - 2835							
M-212LED9-49L40	9W	49	Switch / DMX	DC 24V	120°	365*300*260/4pcs	9.6



### 安装示意图 Installation



 $\mathbf{3}$